





Approved Supplier for the NSW Government, under the Office Furniture Scheme SCM0771.



METAL STORAGE UNITS

storage

Features

- Mobile Storage Units / Mobile Caddies
- Filing Cabinets / Lateral Filing Cabinets
- Tambour Cupboards
- Planter Boxes / Stationery Cupboards / Lockers
- Wide range of colour options
- Other sizes / configurations available on request

Contents.

Mobile Storage Units	p.3
Mobile Caddies	p.4
Lateral Filing Cabinets	p.5
Vertical Filing Cabinets	p.6
Tambour Cupboards	p.7
Tambour Cupboards (360 series)	p.8
Planter Boxes	p.9
Economy Stationery Cupboards	p.10
Deluxe Stationery Cupboards	p.11
Executive Cupboards	p.12
Standard Lockers - 300W	p.13
Standard Lockers - 380W	p.14
Mailing Lockers - 300W / 380W	p.15
Half Height Lockers - 300W / 380W	p.16
Sloping Top Lockers (Medium Height)	p.17
Step Lockers	p.18
Personal Lockers	p.19
Bank of Lockers - 300W	p.20
Bank of Lockers - 380W	p.21
Large Utility Lockers	p.22
L2 Lockers	p.23
L2P / L2PH Lockers	p.24
Bench Seats	p.25
Locking Systems	p.26

mobile storage units



Mobile Storage Units

Features:

Locking with interchangeable barrel Foolscap filing left to right Anti tilt mechanism - 5 x dual wheel castors Full extension ball bearing runner system



Standard Colour: White, Silver, Black

Colour Option 1: Any other powder coat colour - Call us: 02 9771 3966




NOTES: Please refer to a physical sample. Colours are for an indicative reference only. Actual colour and finish may vary slightly.

Code	Description	Width (mm)	Depth (mm)	Height (mm)
MN1-W	2 Personal Drw + 1 File Drw - Mobile Storage Units (Slim) - White	300	520	600
MN1-S	2 Personal Drw + 1 File Drw - Mobile Storage Units (Slim) - Silver	300	520	600
MN1-B	2 Personal Drw + 1 File Drw - Mobile Storage Units (Slim) - Black	300	520	600



Standard Colour: White, Silver, Black

Colour Option 1: Any other powder coat colour - Call us: 02 9771 3966



Code	Description	Width (mm)	Depth (mm)	Height (mm)
MM1-W	2 Personal Drw + 1 File Drw - Mobile Storage Units - White	390	520	600
MM1-S	2 Personal Drw + 1 File Drw - Mobile Storage Units - Silver	390	520	600
ММ1-В	2 Personal Drw + 1 File Drw - Mobile Storage Units - Black	390	520	600

mobile caddies



Mobile Caddies with Tambour Door

Features:

Locking with interchangeable barrel Foolscap filing left to right Anti tilt mechanism - 5 x dual wheel castors Full extension ball bearing runner system One adjustable shelf



Standard Colour: White, Silver, Black

Colour Option 1: Any other powder coat colour - Call us: 02 9771 3966




NOTES: Please refer to a physical sample. Colours are for an indicative reference only. Actual colour and finish may vary slightly.

Code	Description	Width (mm)	Depth (mm)	Height (mm)
MMC1-W	2 Personal Drawer + 1 File Drawer LH & Tambour Door RH - White	900	500	610
MMC1-S	2 Personal Drawer + 1 File Drawer LH & Tambour Door RH - Silver	900	500	610
ММС1-В	2 Personal Drawer + 1 File Drawer LH & Tambour Door RH - Black	900	500	610



Standard Colour: White, Silver, Black

Colour Option 1: Any other powder coat colour - Call us: 02 9771 3966



Code	Description	Width (mm)	Depth (mm)	Height (mm)
MMC2-W	2 Personal Drawer + 1 File Drawer RH & Tambour Door LH - White	900	500	610
MMC2-S	2 Personal Drawer + 1 File Drawer RH & Tambour Door LH - Silver	900	500	610
ММС2-В	2 Personal Drawer + 1 File Drawer RH & Tambour Door LH - Black	900	500	610

lateral filing cabinets



Lateral Filing Cabinets

Features:

Secure lock mechanism Single piece wrap around body Fully welded galvanised Bluescope Steel (100% recyclable) Anti tilt mechanism Heavy duty runner system Reference label holder

Standard Colour: White, Wild Oats (Beige), Light Grey, White Birch,

Precious Silver Pearl, Burgundy, Wedgewood, Charcoal Signal Red, Orange X15, Lemon Yellow, Blaze Blue,

Black Ripple, Graphite Ripple

Colour Option 1: Extended Range **Colour Option 2:** Dual colour / Multi colour

Colour Option 3: Any other powder coat colour - Call us: 02 9771 3966



Code	Description	Width (mm)	Depth (mm)	Height (mm)
SWLA2	2 Drawer Lateral Filing Cabinet	900	450	715
SWLA3	3 Drawer Lateral Filing Cabinet	900	450	1020
SWLA4	4 Drawer Lateral Filing Cabinet	900	450	1325
SWDP	Divider Plate (Filing Cabinet)			
SWFF	Foolscap Suspension Frame (Fixed)			

vertical filing cabinets



Vertical Filing Cabinets

Features:

Secure lock mechanism
Single piece wrap around body
Fully welded galvanised Bluescope Steel (100% recyclable)
Anti tilt mechanism
Heavy duty runner system
Reference label holder

Standard Colour: White, Wild Oats (Beige), Light Grey, White Birch,

Precious Silver Pearl, Burgundy, Wedgewood, Charcoal Signal Red, Orange X15, Lemon Yellow, Blaze Blue,

Black Ripple, Graphite Ripple

Colour Option 1: Extended Range
Colour Option 2: Dual colour / Multi colour

Colour Option 3: Any other powder coat colour - Call us: 02 9771 3966



Code	Description	Width (mm)	Depth (mm)	Height (mm)
SWH2	2 File Drawer Cabinet - 455D	467	455	715
SWH3	3 File Drawer Cabinet - 455D	467	455	1020
SWH4	4 File Drawer Cabinet - 455D	467	455	1325
SW2	2 File Drawer Cabinet - 610D	467	610	715
SW3	3 File Drawer Cabinet - 610D	467	610	1020
SW4	4 File Drawer Cabinet - 610D	467	610	1325
SWDP	Divider Plate (Filiing Cabinet)			
SWFF	Foolscap Suspension Frame (Fixed)			

tambour cupboards



Tambour Cupboards

Features:

Secure single point lock mechanism Single piece wrap around steel body Adjustable feet Durable powder coat finish PP receding tambour doors Made in Australia

Standard Colour: White, Wild Oats (Beige), Light Grey, White Birch,

Precious Silver Pearl, Burgundy, Wedgewood, Charcoal Signal Red, Orange X15, Lemon Yellow, Blaze Blue,

Black Ripple, Graphite Ripple

Colour Option 1: Extended Range **Colour Option 2:** Dual colour / Multi colour

Colour Option 3: Any other powder coat colour - Call us: 02 9771 3966



Code	Description	Width (mm)	Depth (mm)	Height (mm)
SWTS967	900W Tambour Cupboard - 675H - with 2 standard shelves	900	455	675
SWTS971	900W Tambour Cupboard - 715H - with 2 standard shelves	900	455	715
SWTS910	900W Tambour Cupboard - 1020H - with 2 standard shelves	900	455	1020
SWTS912	900W Tambour Cupboard - 1200H - with 3 standard shelves	900	455	1200
SWTS913	900W Tambour Cupboard - 1300H - with 3 standard shelves	900	455	1300
SWTS918	900W Tambour Cupboard - 1850H - with 3 standard shelves	900	455	1850
SWTS920	900W Tambour Cupboard - 2000H - with 4 standard shelves	900	455	2000
SWTS1067	1000W Tambour Cupboard - 675H - with 2 standard shelves	1000	455	675
SWTS1071	1000W Tambour Cupboard - 715H - with 2 standard shelves	1000	455	715
SWTS1010	1000W Tambour Cupboard - 1020H - with 2 standard shelves	1000	455	1020
SWTS1012	1000W Tambour Cupboard - 1200H - with 3 standard shelves	1000	455	1200
SWTS1013	1000W Tambour Cupboard - 1300H - with 3 standard shelve	1000	455	1300
SWTS1018	1000W Tambour Cupboard - 1850H - with 3 standard shelve	1000	455	1850
SWTS1020	1000W Tambour Cupboard - 2000H - with 4 standard shelve	1000	455	2000
SWTS1267	1200W Tambour Cupboard - 675H - with 2 standard shelves	1200	455	675
SWTS1271	1200W Tambour Cupboard - 715H - with 2 standard shelves	1200	455	715
SWTS1210	1200W Tambour Cupboard - 1020H - with 2 standard shelves	1200	455	1020
SWTS1212	1200W Tambour Cupboard - 1200H - with 3 standard shelves	1200	455	1200
SWTS1213	1200W Tambour Cupboard - 1300H - with 3 standard shelves	1200	455	1300
SWTS1218	1200W Tambour Cupboard - 1850H - with 3 standard shelves	1200	455	1850
SWTS1220	1200W Tambour Cupboard - 2000H - with 4 standard shelves	1200	455	2000

tambour cupboards (360 series)



Tambour Cupboards (360 series)

Features:

Lockable ABS door slats Adjustable glides Accessories available

Standard Colour: White, Silver, Black

Colour Option 1: Any other powder coat colour - Call us: 02 9771 3966



Code	Description	Width (mm)	Depth (mm)	Height (mm)
360-TD0790 W/W	900W Tambour Cupboard - 675H - 1 ADJ. Shelves - White	900	460	675
360-TD0790 S/S	900W Tambour Cupboard - 675H - 1 ADJ. Shelves - Silver	900	460	675
360-TD0790 B/B	900W Tambour Cupboard - 675H - 1 ADJ. Shelves - Black	900	460	675
360-TD1090 W/W	900W Tambour Cupboard - 975H - 2 ADJ. Shelves - White	900	460	975
360-TD1090 S/S	900W Tambour Cupboard - 975H - 2 ADJ. Shelves - Silver	900	460	975
360-TD1090 B/B	900W Tambour Cupboard - 975H - 2 ADJ. Shelves - Black	900	460	975
360-TD1290 W/W	900W Tambour Cupboard - 1275H - 3 ADJ. Shelves - White	900	460	1275
360-TD1290 S/S	900W Tambour Cupboard - 1275H - 3 ADJ. Shelves - Silver	900	460	1275
360-TD1290 B/B	900W Tambour Cupboard - 1275H - 3 ADJ. Shelves - Black	900	460	1275
360-TD1990 W/W	900W Tambour Cupboard - 1980H - 4 ADJ. Shelves - White	900	460	1980
360-TD1990 S/S	900W Tambour Cupboard - 1980H - 4 ADJ. Shelves - Silver	900	460	1980
360-TD1990 B/B	900W Tambour Cupboard - 1980H - 4 ADJ. Shelves - Black	900	460	1980
360-TD0712 W/W	1200W Tambour Cupboard - 675H - 1 ADJ. Shelves - White	1200	460	675
360-TD0712 S/S	1200W Tambour Cupboard - 675H - 1 ADJ. Shelves - Silver	1200	460	675
360-TD0712 B/B	1200W Tambour Cupboard - 675H - 1 ADJ. Shelves - Black	1200	460	675
360-TD1012 W/W	1200W Tambour Cupboard - 975H - 2 ADJ. Shelves - White	1200	460	975
360-TD1012 S/S	1200W Tambour Cupboard - 975H - 2 ADJ. Shelves - Silver	1200	460	975
360-TD1012 B/B	1200W Tambour Cupboard - 975H - 2 ADJ. Shelves - Black	1200	460	975
360-TD1212 W/W	1200W Tambour Cupboard - 1275H - 3 ADJ. Shelves - White	1200	460	1275
360-TD1212 S/S	1200W Tambour Cupboard - 1275H - 3 ADJ. Shelves - Silver	1200	460	1275
360-TD1212 B/B	1200W Tambour Cupboard - 1275H - 3 ADJ. Shelves - Black	1200	460	1275
360-TD1912 W/W	1200W Tambour Cupboard - 1980H - 4 ADJ. Shelves - White	1200	460	1980
360-TD1912 S/S	1200W Tambour Cupboard - 1980H - 4 ADJ. Shelves - Silver	1200	460	1980
360-TD1912 B/B	1200W Tambour Cupboard - 1980H - 4 ADJ. Shelves - Black	1200	460	1980

planter boxes



Planter Boxes (Plain/Perforated)

Features:

Metal construction Drip tray included Durable powder coat finish





Standard Colour: White, Silver

Colour Option 1: Any other powder coat colour - Call us: 02 9771 3966



Code	Description	Width (mm)	Depth (mm)	Height (mm)
SPB900	Plain Planter Box - 3 Pots	900	450	250
SPB1000	Plain Planter Box - 3 Pots	1000	450	250
SPB1200	Plain Planter Box - 4 Pots	1200	450	250
360-PD-09-PL White	Plain Planter Box - 3 Pots - White (360 Series)	900	460	200
360-PD-09-PL Silver	Plain Planter Box - 3 Pots - Silver (360 Series)	900	460	200
360-PD-12-PL White	Plain Planter Box - 4 Pots - White (360 Series)	1200	460	200
360-PD-12-PL Silver	Plain Planter Box - 4 Pots - Silver (360 Series)	1200	460	200
360-PD-09 White	Perforated Planter Box - 3 Pots - White (360 Series)	900	460	200
360-PD-09 Silver	Perforated Planter Box - 3 Pots - Silver (360 Series)	900	460	200
360-PD-12 White	Perforated Planter Box - 4 Pots - White (360 Series)	1200	460	200
360-PD-12 Silver	Perforated Planter Box - 4 Pots - Silver (360 Series)	1200	460	200



economy stationery cupboard



Economy Stationery Cupboards

Features:

Secure lock mechanism Single piece wrap around body Fully welded galvanised Bluescope Steel (100% recyclable) Durable powder coat finish Made in Australia

Standard Colour: White, Wild Oats (Beige), Light Grey, White Birch,

Precious Silver Pearl, Burgundy, Wedgewood, Charcoal Signal Red, Orange X15, Lemon Yellow, Blaze Blue,

Black Ripple, Graphite Ripple

Colour Option 1: Extended Range **Colour Option 2:** Dual colour / Multi colour

Colour Option 3: Any other powder coat colour - Call us: 02 9771 3966



NOTES: Please refer to a physical sample. Colours are for an indicative reference only. Actual colour and finish may vary slightly.

Code	Description	Width (mm)	Depth (mm)	Height (mm)
SWEC1020	Economy Stationery Cupboards 1020 - 2 Shelves	900	450	1020
SWEC1850	Economy Stationery Cupboards 1850 - 3 Shelves	900	450	1850
SWEC2000	Economy Stationery Cupboards 2000 - 4 Shelves	900	450	2000
SWDP-C	Divider Plate (Cupboard)			
SWCS	Additional Cupboard Shelf			
SWMIR	Internal Acrylic Shatter Resistant Mirror			

Optional accessories:

deluxe stationery cupboard



Deluxe Stationery Cupboards

Features:

Secure lock mechanism Single piece wrap around body Fully welded galvanised Bluescope Steel (100% recyclable) Recessed handle

Durable powder coat finish

Made in Australia

Standard Colour: White, Wild Oats (Beige), Light Grey, White Birch,

Precious Silver Pearl, Burgundy, Wedgewood, Charcoal Signal Red, Orange X15, Lemon Yellow, Blaze Blue,

Black Ripple, Graphite Ripple

Colour Option 1: Extended Range **Colour Option 2:** Dual colour / Multi colour

Colour Option 3: Any other powder coat colour - Call us: 02 9771 3966



NOTES: Please refer to a physical sample. Colours are for an indicative reference only. Actual colour and finish may vary slightly.

Code	Description	Width (mm)	Depth (mm)	Height (mm)
SWCCH	Deluxe Stationery Cupboards 1020 - 2 Shelves	900	450	1020
SWC6	Deluxe Stationery Cupboards 1850 - 3 Shelves	900	450	1850
SWC66	Deluxe Stationery Cupboards 2000 - 4 Shelves	900	450	2000
SWDP-C	Divider Plate (Cupboard)			
SWCS	Additional Cupboard Shelf			
SWMIR	Internal Acrylic Shatter Resistant Mirror			

Optional accessories:

executive cupboard



Executive Cupboard

Features:

Secure three point lock mechanism Additional locking systems available Single piece wrap around steel body Fully welded galvanised Bluescope Steel (100% recyclable) Durable powder coat finish Ventilation holes

Standard Colour: White, Wild Oats (Beige), Light Grey, White Birch,

Precious Silver Pearl, Burgundy, Wedgewood, Charcoal Signal Red, Orange X15, Lemon Yellow, Blaze Blue,

Black Ripple, Graphite Ripple

Colour Option 1: Extended Range **Colour Option 2:** Dual colour / Multi colour

Colour Option 3: Any other powder coat colour - Call us: 02 9771 3966



NOTES: Please refer to a physical sample. Colours are for an indicative reference only. Actual colour and finish may vary slightly.

Code	Description	Width (mm)	Depth (mm)	Height (mm)
SWEXEC	Executive Cupboard	900	450	1850

Optional accessories:

standard lockers - 300w



Standard Lockers - 300W

Features:

Secure three point lock mechanism (on single door locker)

Secure one point lock mechanism

Additional locking systems available

Single piece wrap around steel body

Fully welded galvanised Bluescope Steel (100% recyclable)

Made in Australia

Standard Colour: White, Wild Oats (Beige), Light Grey, White Birch,

Precious Silver Pearl, Burgundy, Wedgewood, Charcoal Signal Red, Orange X15, Lemon Yellow, Blaze Blue,

Black Ripple, Graphite Ripple

Colour Option 1: Extended Range

Colour Option 2: Dual colour / Multi colour

Colour Option 3: Any other powder coat colour - Call us: 02 9771 3966





NOTES: Please refer to a physical sample. Colours are for an indicative reference only. Actual colour and finish may vary slightly.

Code	Description	Width (mm)	Depth (mm)	Height (mm)
SL1	Single Door Locker	300	450	1800
SL1-2	Single Door Locker - Bank of 2	600	450	1800
SL1-3	Single Door Locker - Bank of 3	900	450	1800
SL2	2 Door Locker	300	450	1800
SL2-2	2 Door Locker - Bank of 2	600	450	1800
SL2-3	2 Door Locker - Bank of 3	900	450	1800
SL3	3 Door Locker	300	450	1800
SL3-2	3 Door Locker - Bank of 2	600	450	1800
SL3-3	3 Door Locker - Bank of 3	900	450	1800
SL4	4 Door Locker	300	450	1800
SL4-2	4 Door Locker - Bank of 2	600	450	1800
SL4-3	4 Door Locker - Bank of 3	900	450	1800
SL5	5 Door Locker	300	450	1800
SL6	6 Door Locker	300	450	1800
SL8	8 Door Locker	300	450	1800
SL10	10 Door Locker	300	450	1800
SL12	12 Door Locker	300	450	1800
SLLS	Additional Shelf for 300/380 wide			
SLHR	Hanging Rail for Locker			

- Alternate locking systems (Electronic Pin, Combination, Padlock) See locking systems page for further information.
- Sloping top to suit 300/380 wide 30°/40°
- Multi colour available on request

standard lockers - 380w



Standard Lockers - 380W

Features:

Secure three point lock mechanism (on single door locker)

Secure one point lock mechanism

Additional locking systems available

Single piece wrap around steel body

Fully welded galvanised Bluescope Steel (100% recyclable)

Made in Australia

Standard Colour: White, Wild Oats (Beige), Light Grey, White Birch,

Precious Silver Pearl, Burgundy, Wedgewood, Charcoal Signal Red, Orange X15, Lemon Yellow, Blaze Blue,

Black Ripple, Graphite Ripple

Colour Option 1: Extended Range

Colour Option 2: Dual colour / Multi colour Colour Option 3: Any other powder coat colour - Call us: 02 9771 3966



NOTES: Please refer to a physical sample. Colours are for an indicative reference only. Actual colour and finish may vary slightly.

Code	Description	Width (mm)	Depth (mm)	Height (mm)
SLW1	Single Door Locker	380	450	1800
SLW1-2	Single Door Locker - Bank of 2	760	450	1800
SLW1-3	Single Door Locker - Bank of 3	1140	450	1800
SLW2	2 Door Locker	380	450	1800
SLW2-2	2 Door Locker - Bank of 2	760	450	1800
SLW2-3	2 Door Locker - Bank of 3	1140	450	1800
SLW3	3 Door Locker	380	450	1800
SLW3-2	3 Door Locker - Bank of 2	760	450	1800
SLW3-3	3 Door Locker - Bank of 3	1140	450	1800
SLW4	4 Door Locker	380	450	1800
SLW4-2	4 Door Locker - Bank of 2	760	450	1800
SLW4-3	4 Door Locker - Bank of 3	1140	450	1800
SLW5	5 Door Locker	380	450	1800
SLW6	6 Door Locker	380	450	1800
SLW8	8 Door Locker	380	450	1800
SLW10	10 Door Locker	380	450	1800
SLW12	12 Door Locker	380	450	1800
SLLS	Additional Shelf for 300/380 wide			
SLHR	Hanging Rail for Locker			

- Alternate locking systems (Electronic Pin, Combination, Padlock) See locking systems page for further information.
- Sloping top to suit 300/380 wide 30°/40°
- Multi colour available on request

mailing lockers - 300w / 380w



Mailing Lockers - 300W / 380W

Features:

Secure single point lock mechanism

Mailing slots

Additional locking systems available Single piece wrap around steel body

Fully welded galvanised Bluescope Steel (100% recyclable)

Made in Australia

Standard Colour: White, Wild Oats (Beige), Light Grey, White Birch,

Precious Silver Pearl, Burgundy, Wedgewood, Charcoal Signal Red, Orange X15, Lemon Yellow, Blaze Blue,

Black Ripple, Graphite Ripple

Colour Option 1: Extended Range **Colour Option 2:** Dual colour / Multi colour

Colour Option 3: Any other powder coat colour - Call us: 02 9771 3966





NOTES: Please refer to a physical sample. Colours are for an indicative reference only. Actual colour and finish may vary slightly.

Code	Description	Width (mm)	Depth (mm)	Height (mm)
SLM1	Mailing Locker - 1 Door	300	450	1800
SLM2	Mailing Locker - 2 Door	300	450	1800
SLM3	Mailing Locker - 3 Door	300	450	1800
SLM4	Mailing Locker - 4 Door	300	450	1800
SLM5	Mailing Locker - 5 Door	300	450	1800
SLM6	Mailing Locker - 6 Door	300	450	1800
SLM8	Mailing Locker - 8 Door	300	450	1800
SLM10	Mailing Locker - 10 Door	300	450	1800
SLM12	Mailing Locker - 12 Door	300	450	1800
SLMW1	Mailing Locker - 1 Door	380	450	1800
SLMW2	Mailing Locker - 2 Door	380	450	1800
SLMW3	Mailing Locker - 3 Door	380	450	1800
SLMW4	Mailing Locker - 4 Door	380	450	1800
SLMW5	Mailing Locker - 5 Door	380	450	1800
SLMW6	Mailing Locker - 6 Door	380	450	1800
SLMW8	Mailing Locker - 8 Door	380	450	1800
SLMW10	Mailing Locker - 10 Door	380	450	1800
SLMW12	Mailing Locker - 12 Door	380	450	1800

- Alternate locking systems (Electronic Pin, Combination, Padlock) See locking systems page for further information.
- Sloping top to suit 300/380 wide $30^{\circ}/40^{\circ}$
- Locker stands
- Locker seats
- Multi colour available on request

half height lockers - 300w / 380w



Half Height Lockers - 300W / 380W

Features:

Secure one point lock mechanism Additional locking systems available Single piece wrap around steel body Fully welded galvanised Bluescope Steel (100% recyclable) Made in Australia

Standard Colour: White, Wild Oats (Beige), Light Grey, White Birch,

Precious Silver Pearl, Burgundy, Wedgewood, Charcoal Signal Red, Orange X15, Lemon Yellow, Blaze Blue,

Black Ripple, Graphite Ripple

Colour Option 1: Extended Range **Colour Option 2:** Dual colour / Multi colour

Colour Option 3: Any other powder coat colour - Call us: 02 9771 3966



NOTES: Please refer to a physical sample. Colours are for an indicative reference only. Actual colour and finish may vary slightly.

Code	Description	Width (mm)	Depth (mm)	Height (mm)
SLHALF1	Half Height Locker - 1 Door	300	450	950
SLHALF1-2	Half Height Locker - 1 Door - Bank of 2	600	450	950
SLHALF1-3	Half Height Locker - 1 Door - Bank of 3	900	450	950
SLHALF2	Half Height Locker - 2 Door	300	450	950
SLHALF2-2	Half Height Locker - 2 Door - Bank of 2	600	450	950
SLHALF2-3	Half Height Locker - 2 Door - Bank of 3	900	450	950
SLHALF4	Half Height Locker - 4 Door	300	450	950
SLHALF4-2	Half Height Locker - 4 Door - Bank of 2	600	450	950
SLHALF4-3	Half Height Locker - 4 Door - Bank of 3	900	450	950
SLHALFW1	Half Height Locker - 1 Door	380	450	950
SLHALFW1-2	Half Height Locker - 1 Door - Bank of 2	760	450	950
SLHALFW1-3	Half Height Locker - 1 Door - Bank of 3	1140	450	950
SLHALFW2	Half Height Locker - 2 Door	380	450	950
SLHALFW2-2	Half Height Locker - 2 Door - Bank of 2	760	450	950
SLHALFW2-3	Half Height Locker - 2 Door - Bank of 3	1140	450	950
SLHALFW4	Half Height Locker - 4 Door	380	450	950
SLHALFW4-2	Half Height Locker - 4 Door - Bank of 2	760	450	950
SLHALFW4-3	Half Height Locker - 4 Door - Bank of 3	1140	450	950

- Alternate locking systems (Electronic Pin, Combination, Padlock) See locking systems page for further information.
- Sloping top to suit 300/380 wide $30^{\circ}/40^{\circ}$
- Locker stands
- Locker seats
- Multi colour available on request

sloping top lockers



Sloping Top Lockers - Medium Height

Features:

Secure three point lock mechanism
Additional locking systems available
Single piece wrap around steel body
Durable powder coat finish
Sloping top as standard
2 adjustable shelves, 1 fixed personal shelf (at top)

Standard Colour: White, Wild Oats (Beige), Light Grey, White Birch,

Precious Silver Pearl, Burgundy, Wedgewood, Charcoal Signal Red, Orange X15, Lemon Yellow, Blaze Blue,

Black Ripple, Graphite Ripple

Colour Option 1: Extended RangeColour Option 2: Dual colour / Multi colour

Colour Option 3: Any other powder coat colour - Call us: 02 9771 3966



NOTES: Please refer to a physical sample. Colours are for an indicative reference only. Actual colour and finish may vary slightly.

Code	Description	Width (mm)	Depth (mm)	Height (mm)
SLSST	Sloping Top Locker - Medium Height	300	450	1670

Optional accessories:

step lockers



Step Lockers

Features:

Secure single point lock mechanism Additional locking systems available Single piece wrap around steel body Fully welded galvanised Bluescope Steel (100% recyclable) Durable powder coat finish Ventilation holes

Standard Colour: White, Wild Oats (Beige), Light Grey, White Birch,

Precious Silver Pearl, Burgundy, Wedgewood, Charcoal Signal Red, Orange X15, Lemon Yellow, Blaze Blue,

Black Ripple, Graphite Ripple

Colour Option 1: Extended Range **Colour Option 2:** Dual colour / Multi colour

Colour Option 3: Any other powder coat colour - Call us: 02 9771 3966



NOTES: Please refer to a physical sample. Colours are for an indicative reference only. Actual colour and finish may vary slightly.

Code	Description	Width (mm)	Depth (mm)	Height (mm)
SSL	300W Step Locker	300	450	1800
SSLBK2	300W Step Locker - Bank of 2	600	450	1800
SSLBK3	300W Step Locker - Bank of 3	900	450	1800
SSLW	380W Step Locker	380	450	1800
SSLWBK2	380W Step Locker - Bank of 2	760	450	1800
SSLWBK3	380W Step Locker - Bank of 3	1140	450	1800
SLST1	Sloping top to suit 300/380 wide 30°/40° - Single			
SLST2	Sloping top to suit 300/380 wide 30°/40° - Bank of 2			
SLST3	Sloping top to suit 300/380 wide 30°/40° - Bank of 3			
SLLS	Additional Shelf for 300/380 wide			
SLHR	Hanging Rail for Locker			
SLMMIR	Magnetic Interior Mirror (on door)			

Optional accessories:

personal lockers



Personal Lockers

Features:

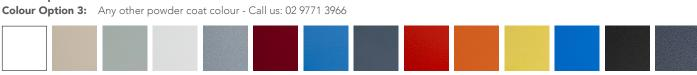
Secure three point lock mechanism Additional locking systems available Single piece wrap around steel body Durable powder coat finish Hanging rail

3 adjustable shelves, 1 fixed personal shelf (at top)

Standard Colour: White, Wild Oats (Beige), Light Grey, White Birch, Precious Silver Pearl, Burgundy, Wedgewood, Charcoal Signal Red, Orange X15, Lemon Yellow, Blaze Blue,

Black Ripple, Graphite Ripple

Colour Option 1: Extended Range **Colour Option 2:** Dual colour / Multi colour



NOTES: Please refer to a physical sample. Colours are for an indicative reference only. Actual colour and finish may vary slightly.

Code	Description	Width (mm)	Depth (mm)	Height (mm)
SLPER380	Personal Locker 380W	380	450	1800
SLPER380-2	Personal Locker 380W - Bank of 2	760	450	1800
SLPER380-3	Personal Locker 380W - Bank of 3	1140	450	1800
SLPER450	Personal Locker 450W	450	450	1800
SLPER450-2	Personal Locker 450W - Bank of 2	900	450	1800

- Alternate locking systems (Electronic Pin, Combination, Padlock) See locking systems page for further information.
- Sloping top to suit 300/380 wide 30°/40°
- Locker stands
- Locker seats
- Multi colour available on request



bank of lockers



Bank of Lockers 300W

Features:

Secure three point lock mechanism (on single door locker)

Secure one point lock mechanism

Additional locking systems available

Single piece wrap around steel body

Fully welded galvanised Bluescope Steel (100% recyclable)

Made in Australia

Standard Colour: White, Wild Oats (Beige), Light Grey, White Birch,

Precious Silver Pearl, Burgundy, Wedgewood, Charcoal Signal Red, Orange X15, Lemon Yellow, Blaze Blue,

Black Ripple, Graphite Ripple

Colour Option 1: Extended Range

Colour Option 2: Dual colour / Multi colour

Colour Option 3: Any other powder coat colour - Call us: 02 9771 3966





NOTES: Please refer to a physical sample. Colours are for an indicative reference only. Actual colour and finish may vary slightly.

Code	Description	Width (mm)	Depth (mm)	Height (mm)
SL1-2	Single Door Locker - Bank of 2	600	450	1800
SL1-3	Single Door Locker - Bank of 3	900	450	1800
SL2-2	2 Door Locker - Bank of 2	600	450	1800
SL2-3	2 Door Locker - Bank of 3	900	450	1800
SL3-2	3 Door Locker - Bank of 2	600	450	1800
SL3-3	3 Door Locker - Bank of 3	900	450	1800
SL4-2	4 Door Locker - Bank of 2	600	450	1800
SL4-3	4 Door Locker - Bank of 3	900	450	1800

- Alternate locking systems (Electronic Pin, Combination, Padlock) See locking systems page for further information.
- Multi Door Types







Bank of Lockers 380W

Features:

Secure three point lock mechanism (on single door locker)
Secure one point lock mechanism
Additional locking systems available
Single piece wrap around steel body
Fully welded galvanised Bluescope Steel (100% recyclable)

Made in Australia

Standard Colour: White, Wild Oats (Beige), Light Grey, White Birch,

Precious Silver Pearl, Burgundy, Wedgewood, Charcoal Signal Red, Orange X15, Lemon Yellow, Blaze Blue,

Black Ripple, Graphite Ripple

Colour Option 1: Extended RangeColour Option 2: Dual colour / Multi colour

Colour Option 3: Any other powder coat colour - Call us: 02 9771 3966



NOTES: Please refer to a physical sample. Colours are for an indicative reference only. Actual colour and finish may vary slightly.

Code	Description	Width (mm)	Depth (mm)	Height (mm)
SLW1-2	Single Door Locker - Bank of 2	760	450	1800
SLW1-3	Single Door Locker - Bank of 3	1140	450	1800
SLW2-2	2 Door Locker - Bank of 2	760	450	1800
SLW2-3	2 Door Locker - Bank of 3	1140	450	1800
SLW3-2	3 Door Locker - Bank of 2	760	450	1800
SLW3-3	3 Door Locker - Bank of 3	1140	450	1800
SLW4-2	4 Door Locker - Bank of 2	760	450	1800
SLW4-3	4 Door Locker - Bank of 3	1140	450	1800

- Alternate locking systems (Electronic Pin, Combination, Padlock)
 See locking systems page for further information.
- Multi Door Types

large utility lockers



Large Utility Lockers

Features:

Secure three point lock mechanism Additional locking systems available Single piece wrap around steel body Fully welded galvanised Bluescope Steel (100% recyclable) Durable powder coat finish Ventilation holes

Standard Colour: White, Wild Oats (Beige), Light Grey, White Birch,

Precious Silver Pearl, Burgundy, Wedgewood, Charcoal Signal Red, Orange X15, Lemon Yellow, Blaze Blue,

Black Ripple, Graphite Ripple

Colour Option 1: Extended Range Colour Option 2: Dual colour / Multi colour

Colour Option 3: Any other powder coat colour - Call us: 02 9771 3966



NOTES: Please refer to a physical sample. Colours are for an indicative reference only. Actual colour and finish may vary slightly.

Code	Description	Width (mm)	Depth (mm)	Height (mm)
SLLU600	Large Utility Locker	600	600	1800
SLLS600	Additional Shelf for 600 wide			
SLMMIR	Magnetic Interior Mirror (on door)			

Optional accessories:

L2 lockers



Optional internal secure locking compartment

Male/Female Police Lockers - L2

Features:

Secure three point lock mechanism
Hat shelf, hanging rail, 2 coat hooks and boot shelf
Perforated door ventilation
Heavy gauge steel
100% Australian Made

Standard Colour: White, Wild Oats (Beige), Light Grey, White Birch,

Precious Silver Pearl, Burgundy, Wedgewood, Charcoal Signal Red, Orange X15, Lemon Yellow, Blaze Blue,

Black Ripple, Graphite Ripple

Colour Option 1: Extended RangeColour Option 2: Dual colour / Multi colour

Colour Option 3: Any other powder coat colour - Call us: 02 9771 3966



NOTES: Please refer to a physical sample. Colours are for an indicative reference only. Actual colour and finish may vary slightly.

Code	Description	Width (mm)	Depth (mm)	Height (mm)
SLPOL1	Police Lockers - L2	495	450	1800
SLPOL1/LB	Police Lockers - L2 with internal secure locking compartment	495	450	1800

Optional accessories:



L2P / L2PH lockers



Optional internal secure locking compartment

Male/Female Police Lockers Perforated - L2P / L2PH

Features:

Secure three point lock mechanism Additional locking systems available Single piece wrap around steel body Fully welded galvanised Bluescope Steel (100% recyclable) Durable powder coat finish Ventilation holes

Standard Colour: White, Wild Oats (Beige), Light Grey, White Birch,

Precious Silver Pearl, Burgundy, Wedgewood, Charcoal Signal Red, Orange X15, Lemon Yellow, Blaze Blue,

Black Ripple, Graphite Ripple

Colour Option 1: Extended Range Colour Option 2: Dual colour / Multi colour

Colour Option 3: Any other powder coat colour - Call us: 02 9771 3966



NOTES: Please refer to a physical sample. Colours are for an indicative reference only. Actual colour and finish may vary slightly.

Code	Description	Width (mm)	Depth (mm)	Height (mm)
L2P	Full Perforated locker	495	450	1800
L2P-LB	Full Perforated locker with internal secure locking compartment	495	450	1800
L2PH	Half Perforated locker	495	450	1800
L2PH-LB	Half Perforated locker with internal secure locking compartment	495	450	1800

Optional accessories:

bench seats



Bench Seats

Features:

Fully welded metal frame structure Tasmanian oak timber slats Height adjustable glides Durable powder coat finish 100% Australian Made

Options

Fixed to floor Stainless steel frame



Colour Option 1: Any other powder coat colour - Call us: 02 9771 3966



Code	Description	Width (mm)	Depth (mm)	Height (mm)
BEN-9	900W Metal Bench Seat with Tasmanian Oak Timber Slats	900	450	450
BEN-12	1200W Metal Bench Seat with Tasmanian Oak Timber Slats	1200	450	450
BEN-9SS	900W Stainless Steel Bench Seat with Tasmanian Oak Timber Slats	900	450	450
BEN-12SS	1200W Stainless Steel Bench Seat with Tasmanian Oak Timber Slats	1200	450	450



locking systems



Locking Systems

Watts Commercial Furniture offer wide range of locking systems. Ranging from standard economical key locks to high end digital solutions.

BYO or Custom Configurations?

For any further information, please contact us on 02 9771 3966.

Standard Key Lock

Features

- Single point lock
- Master key option available
- Barrel removal option available
- Can be supplied un-numbered

Used in:

- All multi-tier lockers
- Filing Cabinets, all drawer units
- Mobile Caddies
- **Tambours**
- Deluxe Stationery Cupboards



Flush Fitting Key Lock

Features

• Single or 3 point lock

Used in:

- Single-tier lockers
- **Economy Cupboards**



Pad Lock

Features

- Single or 3 point lock
- Fits 8 mm HASP

Used in:

• All multi-tier lockers



locking systems



Mechanical Combination Lock - X306 (Medium / Large Door Lock)

Features

- Single or 3 point lock
- Zinc alloy housing
- 9999 combination
- Tool-free user code changing

Used in:

• All multi-tier lockers (Medium / Large)



Mechanical Combination Lock - AL422E (Small / Mini / Micro Door Lock)

Features

- Single point lock
- Die cast housing
- 9999 combination
- Tool-free user code changing

Used in:

• All multi-tier lockers (Small / Mini / Micro)



Digital Combination Lock - 3780

Features

- Single point or 3 point lock
- Metal housing
- 4 digit user code & 8 digit master code
- Auto unlock timer

Used in:

• All multi-tier lockers



Digital Combination Lock - Gemini D200

Features

- Single point lock
- 4 digit user code
- Die cast housing
- Battery override

Used in:

- All multi-tier lockers
- All filing cabinets and drawer units





Watts Commercial Furniture 350a Edgar St Bankstown NSW 2200

p: 02 9771 3966 f: 02 9771 6824

sales.watts@wcf.com.au accounts.watts@wcf.com.au

www.wcf.com.au

Watts Commercial Furniture reserves the right to change any or all details without prior notice. Every effort has been made to ensure the information is accurate at the time of printing.

August 2020