



Approved Supplier for the NSW Government, under the Office Furniture Scheme SCM0771.



series

WARRANTY

10

Year

Features

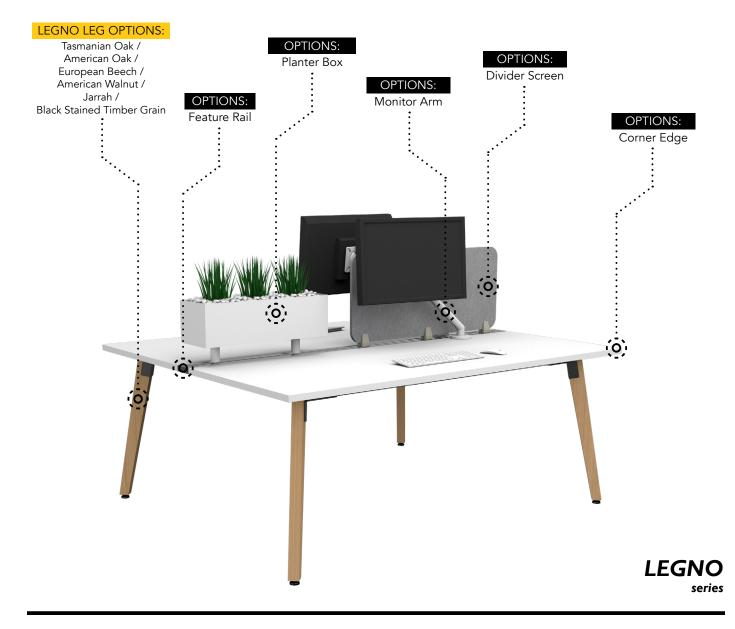
- Wide range of solid timber leg options (Tasmanian Oak / American Oak / European Beech and more..)
- Optional Feature Rail (accessories mounting rail)
- Designed & Manufactured in Australia
- Wide range of tabletop colour options
- Other sizes / configurations available on request

Contents.

LEGNO

Specifications - Overview	р.3
Standard Size Range.	p.4 - 20
OPTIONS	
Accessories	p.21 - 27
FINISHES	
Boards - Group 1	p.28 - 30
Boards - Veneer Range	p.31
Powder Coat Range	p.32
Screen Fabric - Suzette	p.33 - 35
Screen PET - Cube	p.36 - 37
POLICIES	
Environmental Policy	p.38
Quality Policy	p.39





LEGNO is a collection of coffee tables, meeting tables, breakout tables and workstations, available with rectangular and round tabletops in various sizes. Soft curved, D-end, oval and boat shapped tabletops available in boardroom tables range.

Height	Width	Depth	Leg Options	
720H Round Tabletop (4 Leg)	750 / 900 / 1200 / 1500 / 1800		Natural Finish	Black Stained
720H Rectangular Tabletop (4 Leg)	1200 / 1500 / 1800 / 2100 / 2400	750 / 900 / 1200 / 1500 / 1800	American Oak Tasmanian Oak European Beech American Walnut	Wood Grain
720H Rectangular Tabletop (Multi-Leg)	2700 / 3000 / 3600 / 4200 / 4800		*Other options available upon request NOTES: Please refer to a physical sample. Colo indicative reference only. Actual colour and fin Jarrah	

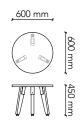
standard 450H range



LEG60C

Table Size: Tabletop Colour: Edge Profile: Base: Base Options: Ø600 x 450H Group 1 (standard) 2mm ABS (standard) Tasmanian Oak (standard) American Oak European Beech American Walnut Black painted timber grain





LEG75C

.

Table Size: Tabletop Colour: Edge Profile: Base: Base Options:

Ø750 x 450H Group 1 (standard) 2mm ABS (standard) Tasmanian Oak (standard) American Oak European Beech American Walnut Black painted timber grain





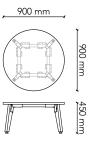
LEG90C

Table Size: Tabletop Colour: Edge Profile: Base: Base Options:

.

Ø900 x 450H Group 1 (standard) 2mm ABS (standard) Tasmanian Oak (standard) American Oak European Beech American Walnut Black painted timber grain





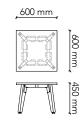
standard 450H range



LEG6060C

Table Size: Tabletop Colour: Edge Profile: Base: Base Options: 600W x 600D x 450H Group 1 (standard) 2mm ABS (standard) Tasmanian Oak (standard) American Oak European Beech American Walnut Black painted timber grain

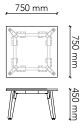




LEG7575C

- Table Size: Tabletop Colour: Edge Profile: Base: Base Options:
- 750W x 750D x 450H Group 1 (standard) 2mm ABS (standard) Tasmanian Oak (standard) American Oak European Beech American Walnut Black painted timber grain

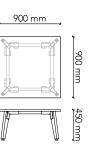




LEG9090C

Table Size: Tabletop Colour: Edge Profile: Base: Base Options: 900W x 900D x 450H Group 1 (standard) 2mm ABS (standard) Tasmanian Oak (standard) American Oak European Beech American Walnut Black painted timber grain





LEG1260C

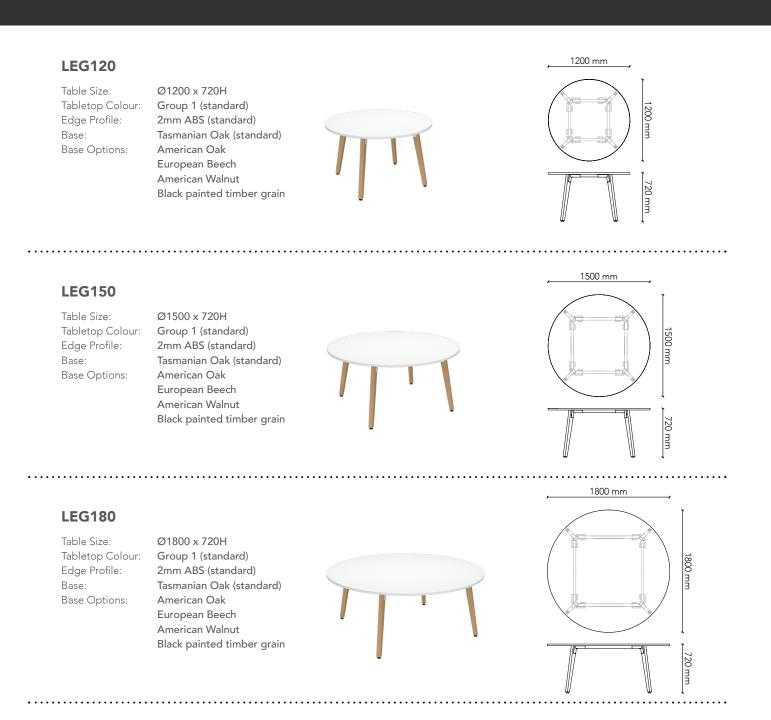
.

Table Size: Tabletop Colour: Edge Profile: Base: Base Options: 1200W x 600D x 450H Group 1 (standard) 2mm ABS (standard) Tasmanian Oak (standard) American Oak European Beech American Walnut Black painted timber grain









standard 720H range



LEG9090

Table Size: Tabletop Colour: Edge Profile: Base: Base Options: 900W x 900D x 720H Group 1 (standard) 2mm ABS (standard) Tasmanian Oak (standard) American Oak European Beech American Walnut Black painted timber grain

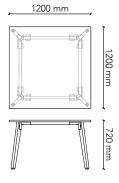




LEG1212

- Table Size: Tabletop Colour: Edge Profile: Base: Base Options:
- 1200W x 1200D x 720H Group 1 (standard) 2mm ABS (standard) Tasmanian Oak (standard) American Oak European Beech American Walnut Black painted timber grain

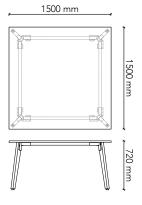




LEG1515

Table Size: Tabletop Colour: Edge Profile: Base: Base Options: 1500W x 1500D x 720H Group 1 (standard) 2mm ABS (standard) Tasmanian Oak (standard) American Oak European Beech American Walnut Black painted timber grain

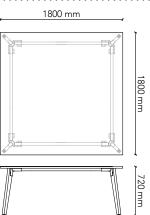




LEG1818

Table Size: Tabletop Colour: Edge Profile: Base: Base Options: 1800W x 1800D x 720H Group 1 (standard) 2mm ABS (standard) Tasmanian Oak (standard) American Oak European Beech American Walnut Black painted timber grain





standard 900H range



900 mm

720 mm

LEG1890 1800 mm 1800W x 900D x 720H Table Size: Tabletop Colour: Group 1 (standard) 900 mm Edge Profile: 2mm ABS (standard) Base: Tasmanian Oak (standard) Base Options: American Oak European Beech American Walnut 720 mm Black painted timber grain **LEG2190** 2100 mm Table Size: 2100W x 900D x 720H Tabletop Colour: Group 1 (standard) 900 Edge Profile: 2mm ABS (standard) mm Base: Tasmanian Oak (standard) Base Options: American Oak European Beech 720 mm American Walnut Black painted timber grain **LEG2490** 2400 mm 2400W x 900D x 720H Table Size: Tabletop Colour: Group 1 (standard) Edge Profile: 2mm ABS (standard) Base: Tasmanian Oak (standard) Base Options: American Oak European Beech American Walnut Black painted timber grain **LEG2790** 2700 mm 2700W x 900D x 720H Table Size:



standard 900H range



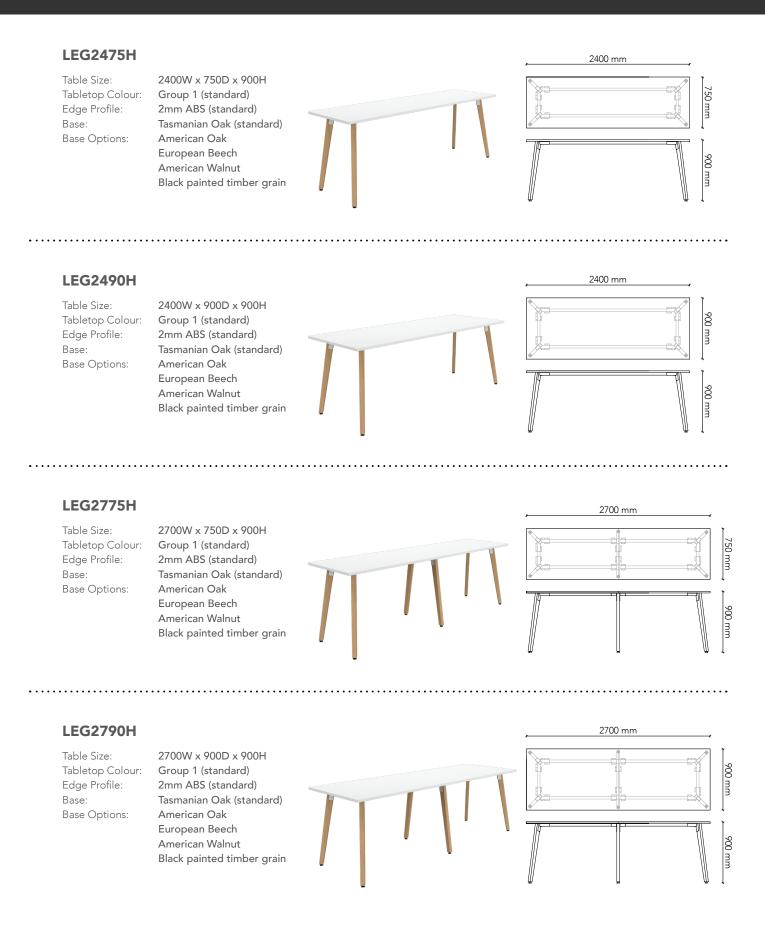
LEG1875H 1800 mm Table Size: 1800W x 750D x 900H 750 Tabletop Colour: Group 1 (standard) mm Edge Profile: 2mm ABS (standard) Base: Tasmanian Oak (standard) Base Options: American Oak European Beech 900 mm American Walnut Black painted timber grain **LEG1890H** 1800 mm 1800W x 900D x 900H Table Size: 900 mm Tabletop Colour: Group 1 (standard) 2mm ABS (standard) Edge Profile: Tasmanian Oak (standard) Base: Base Options: American Oak European Beech 900 American Walnut mm Black painted timber grain **LEG2175H** 2100 mm 2100W x 750D x 900H Table Size: Tabletop Colour: Group 1 (standard) 750 mm Edge Profile: 2mm ABS (standard) Base: Tasmanian Oak (standard) Base Options: American Oak European Beech 900 mm American Walnut Black painted timber grain **LEG2190H** 2100 mm 2100W x 900D x 900H Table Size: 900 mm Tabletop Colour: Group 1 (standard) 2mm ABS (standard) Edge Profile: Tasmanian Oak (standard) Base: Base Options: American Oak European Beech 900 mm American Walnut

* OTHER SIZES / CONFIGURATIONS AVAILABLE. CALL 02 9771 3966 FOR FURTHER INFORMATION. | wcf.com.au | P • 9

Black painted timber grain

standard 900H range





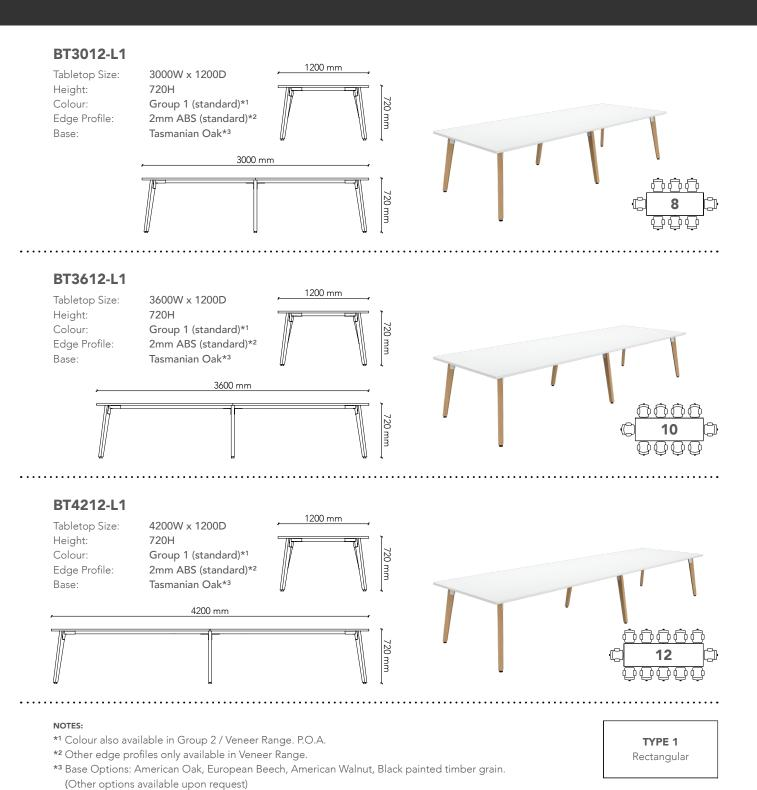
standard boardroom table range with Rectangular tabletop





standard boardroom table range with Rectangular tabletop





standard boardroom table range with Soft Curved tabletop





standard boardroom table range with Soft Curved tabletop





*³ Base Options: American Oak, European Beech, American Walnut, Black painted timber grain. (Other options available upon request) Son Curved

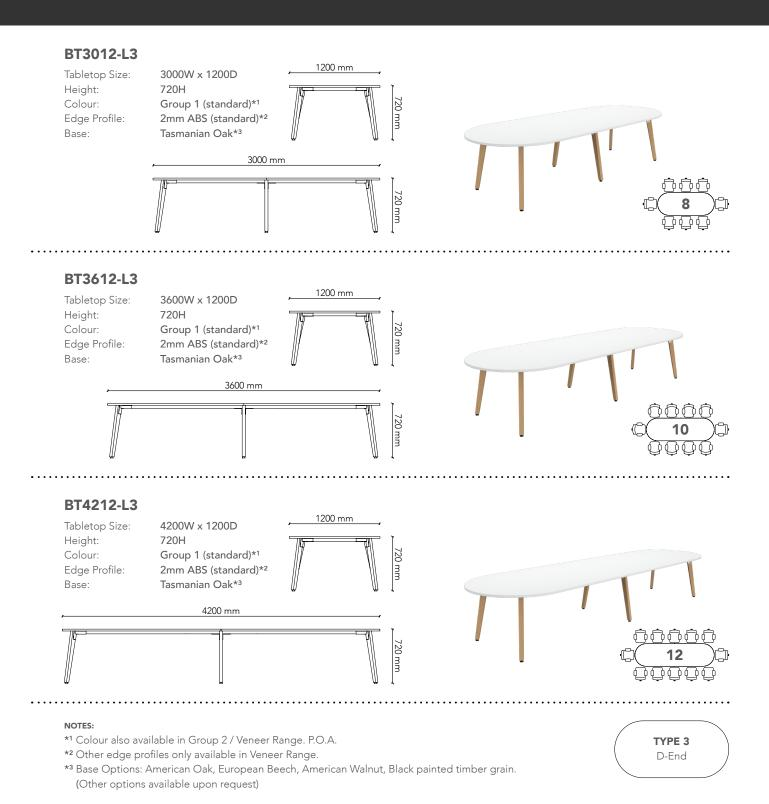
standard boardroom table range with D-End tabletop

Watts.



standard boardroom table range with D-End tabletop

Watts.



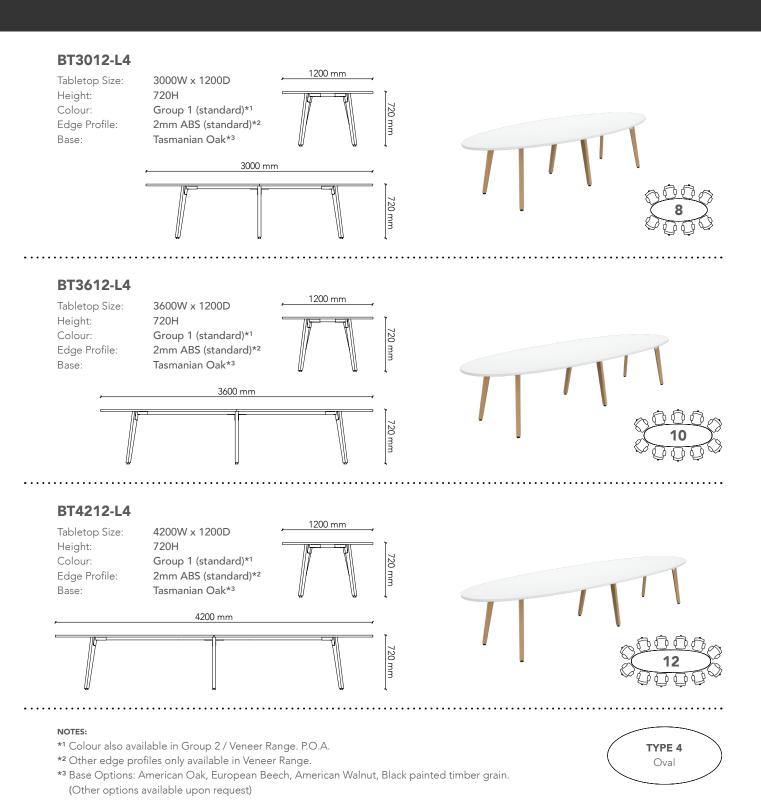
standard boardroom table range with Oval shaped tabletop





standard boardroom table range with Oval shaped tabletop





P • 18 | wcf.com.au | * OTHER SIZES / CONFIGURATIONS AVAILABLE. CALL 02 9771 3966 FOR FURTHER INFORMATION.

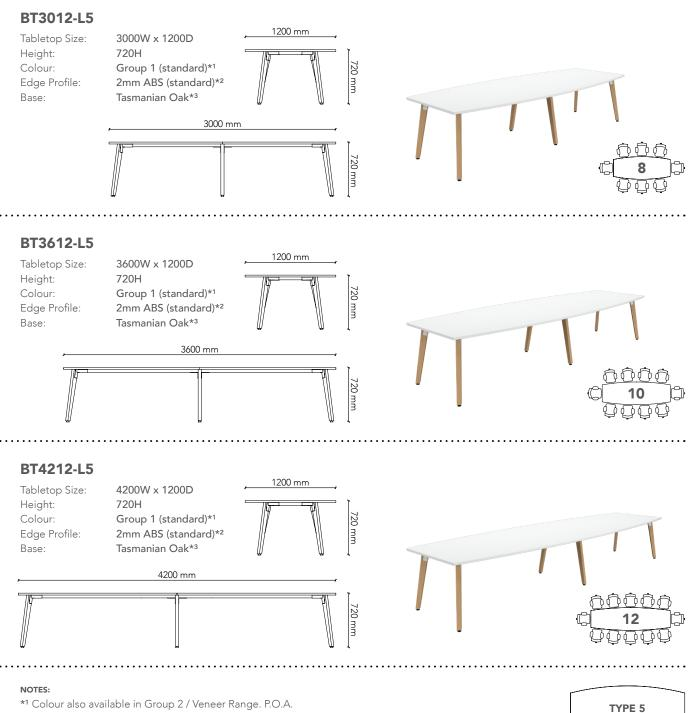
standard boardroom table range with Boat shaped tabletop





standard boardroom table range with Boat shaped tabletop





*² Other edge profiles only available in Veneer Range.

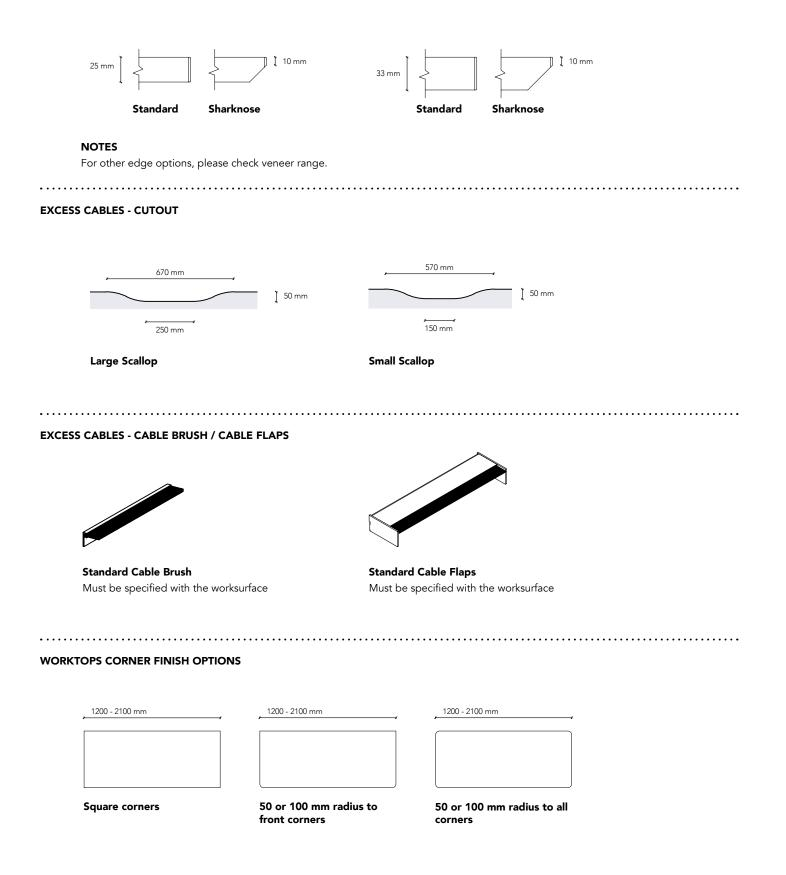
*³ Base Options: American Oak, European Beech, American Walnut, Black painted timber grain. (Other options available upon request) **TYPE 5** Boat Shaped



options



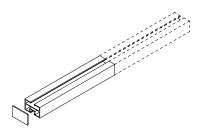
EDGE OPTIONS



options

Watts.

FEATURE RAIL



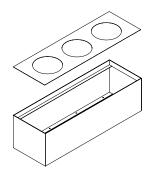
SPECIFICATIONS

Height: Width: Accessories:

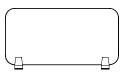
Finishes

24.5mm 40mm Planter box Storage box Divider screen Melamine shelf Brushed aluminium (Standard) Powder coated (Special request)

PLANTER BOX (FEATURE RAIL MOUNT)



DIVIDER SCREEN (FEATURE RAIL MOUNT)



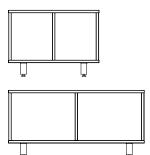
SPECIFICATIONS

Standard width: Standard depth: Standard height: Style: Colour: Colour options: 600 / 900 / 1200mm 200mm 175mm Solid / Perforated White (standard) Powder Coat Range

SPECIFICATIONS

Standard width: Standard height: Material options: 600 / 900 / 1200mm 300 / 400 / 500mm 1. Perspex Panel (10mm) 2. Ecoustic Panel (12mm / 24mm) 3. Laminate Panel (18mm / 25mm) 4. Fabric Panel (16mm / 35mm) 5. Perforated Plywood Panel (12mm)

STORAGE BOX (FEATURE RAIL MOUNT)



SPECIFICATIONS

Standard width: Standard height: Material: Style options: 600 / 900mm 350mm Melamine 1. Open storage box (without back panel) 2. Semi-open storage box (with back panel)

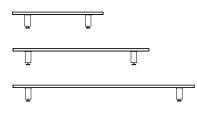
P • 22 | wcf.com.au | * OTHER SIZES / CONFIGURATIONS AVAILABLE. CALL 02 9771 3966 FOR FURTHER INFORMATION.



options

Watts

MELAMINE SHELF (FEATURE RAIL MOUNT)

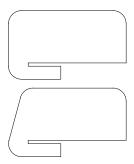


SPECIFICATIONS

Standard width: Standard depth: Colour options:

600 / 900 / 1200mm 300mm Please refer Finishes - Boards - Group 1

DIVIDER SCREEN (SLIDE ON)



STRAIGHT Fits desk thickness 25 / 33mm only

ANGLED Fits desk thickness 25 / 33mm only

SPECIFICATIONS

Standard width: Standard height: Material options:

SPECIFICATIONS

Material options:

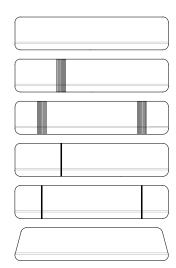
850W / 900W / 950W 300H /400H / 480H 1. Ecoustic Panel (24mm) 2. Melamine Panel (25mm / 32mm) 3. Fabric Panel (35mm)

1. Ecoustic Panel (12mm)

2. Ecoustic Panel Dual Layer (24mm)

3. Fabric Wrapped Ecoustic Panel (35mm)

ENVY SCREEN (DESK MOUNT)



Single Panel

Rectangular

Single Curved Corner Panel Rectangular

Dual Corner Panel Rectangular

Single Straight Corner Panel Rectangular

Dual Straight Corner Panel Rectangular

Single Panel Angled

Single Panel Standard Width Standard Height 600mm - 2750mm Rectangular 490mm - 590mm 900mm - 2750mm Angled Single Curved / Straight Corner Panel (12mm only) Rectangular 1200mm - 2750mm 490mm - 590mm Angled 1200mm - 2750mm Dual Curved / Straight Corner Panel (12mm only) Rectangular 1800mm - 2750mm 490mm - 590mm Angled 2000mm - 2750mm



options



MOBILE STORAGE UNITS (MELAMINE)



MD5



470W x 570D x 510H


MD6



MD7



MD8

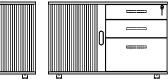


MD9 470W x 570D x 650H

f -----_____ c

470W x 570D x 510H





470W x 570D x 650H



470W x 570D x 690H


_____ _ -----

MD10 470W x 570D x 600H

МСТ3 900W x 570D x 600H

МСТ4 900W x 570D x 600H

MC1 900W x 570D x 600H




900W x 570D x 600H

MOBILE STORAGE UNITS (METAL)



MM1 390W x 520D x 600H

MN1 300W x 520D x 600H



MMC1 900W x 500D x 610H

MMC2

900W x 500D x 610H

options

Watts.

CPU HOLDER (CPU60)



SPECIFICATIONS

Max. weight capacity: Min. CPU size: Max. CPU size: Colour options: 10kg 270mm x 75mm 370mm x 200mm White, Silver & White

CPU HOLDER (LOOP)



SPECIFICATIONS

.

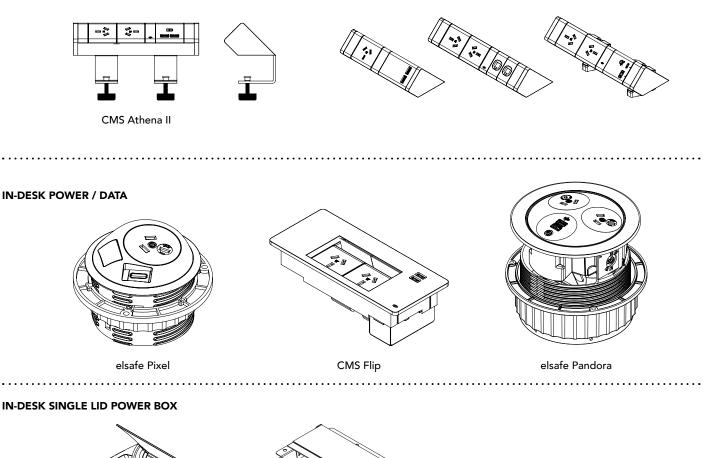
Max. weight capacity: Min. CPU size: Max. CPU size: Colour options: 20kg 275mm x 90mm 550mm x 225mm Black

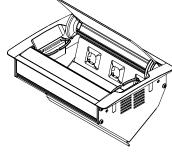


options

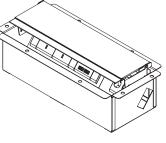


ABOVE DESK POWER / DATA





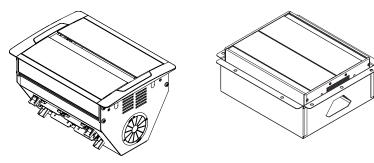
CMS Accede



CMS Executive

IN-DESK DUAL LID POWER BOX

.



CMS Accede

CMS Executive



options

Watts.

UMBILICAL (CMS CIRQLATE)



SPECIFICATIONS

Cirqlate size: Standard length: Standard colour options: Special colour options: (Min. quantities apply) 72 x 15mm 770 / 2100 / 2800mm Black, Silver, Clear, White Aqua, Light Green, Dark Green, Dark Blue, Light Blue, Orange, Pink, Yellow and Dark Red

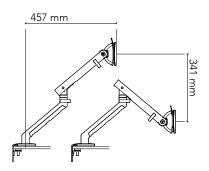
CABLE BASKETS



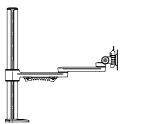
SPECIFICATIONS

Single tier, 100mm wide: Dual tier, 100mm wide: 650 / 950 / 1250 / 1550 / 1750 / 2050mm 650 / 950 / 1250 / 1550 / 1750 / 2050mm

MONITOR ARMS (FLO)



MONITOR ARMS (C.ME)



SPECIFICATIONS

Monitor weight range: Tilt range: Horizontal range: Vertical range: Colour: Monitor head: Fixing options:

Max. 9kg per arm 48.5° upwards, 48.5° downwards 570mm for desk clamp versions 341mm silver, white and black VESA 75 & 100 compliant 1. Split clamp 2. Dual split clamp 3. Through desk kit


SPECIFICATIONS

Monitor weight range: Post height (standard): Adjustment range: Post height (long): Adjustment range: Horizontal range: Colour: Monitor head: Max. 8kg per arm 430mm 330mm 740mm 695mm 445mm white, polished and black VESA compliant




Finishes - Boards - Group 1 (Laminex).

Please refer to a physical sample. Colours are for an indicative reference only. Actual colour and finish may vary slightly.



Patterns



P • 28 | wcf.com.au | * OTHER SIZES / CONFIGURATIONS AVAILABLE. CALL 02 9771 3966 FOR FURTHER INFORMATION.



Finishes - Boards - Group 1 (Laminex).

Please refer to a physical sample. Colours are for an indicative reference only. Actual colour and finish may vary slightly.





Finishes - Boards - Group 1 (Polytec).

Please refer to a physical sample. Colours are for an indicative reference only. Actual colour and finish may vary slightly.

Matt



Marni Lini (Matt)

Soft Walnut (Matt)


Maison Oak (Matt)

Natural Oak (Matt)

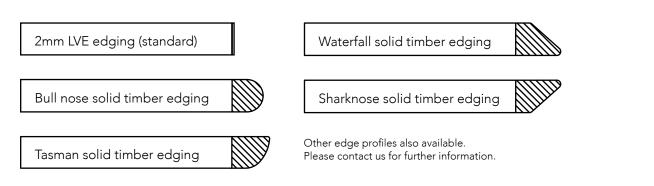


Finishes - Boards - Veneer Range.

Please refer to a physical sample. Colours are for an indicative reference only. Actual colour and finish may vary slightly.



Edge Profiles





Finishes - Powder Coat (Workstation, Table Frame).

Please refer to a physical sample. Colours are for an indicative reference only. Actual colour and finish may vary slightly.

Standard





Suzette

Finishes - Screen Fabric.

Splice

Citrus

Please refer to a physical sample. Colours are for an indicative reference only. Actual colour and finish may vary slightly.

> Mint Celery

> > Hula

Lucerne

Decor

Cyan

Limone



Pistachio

Opal

Tiffany Aero

Dolphin

Iris



Suzette

Finishes - Screen Fabric.

Please refer to a physical sample. Colours are for an indicative reference only. Actual colour and finish may vary slightly.

Twist Heaven Conquest Octane Blizzard Nimble Tequila Spire Periwinkle Pavement Stallion Shadow Sinker Stormcloud Popeye Mulberry Pizzazz Vibrant Gala Russet



Suzette

Finishes - Screen Fabric.

Please refer to a physical sample. Colours are for an indicative reference only. Actual colour and finish may vary slightly.

Rosso Organic White Eggshell Ivory



Finishes - PET - Autex Cube.

Please refer to a physical sample. Colours are for an indicative reference only. Actual colour and finish may vary slightly.





Finishes - PET - Autex Cube.

Please refer to a physical sample. Colours are for an indicative reference only. Actual colour and finish may vary slightly.









Beehive

Parthenon

Sargazo

WATTS COMMERCIAL FURNITURE AND THE ENVIRONMENT

Watts Commercial Furniture (WCF) manufactures a wide range of high quality commercial furniture for Government departments (Commonwealth, State and Local) and corporate organisations. WCF is a one stop shop where we design, manufacture and install all of our systems and products.

We conduct our business with due concern and protection of the natural environment which includes biodiversity and ecosystems. Our Environmental Policy is a statement of commitment from Management and reflects the values and ethos of the company.

It is our intention to maintain a sustainable, environmentally responsible business which respects the quality of the environment and uses resources efficiently.

To that end, we are committed to:

- Complying with environmental laws and regulation.
- Complying with AFRDI Green Tick Certification.
- Understanding market expectations and industry trends.
- Consideration of environmental issues in business strategies and initiatives
- Reducing pollution.
- Recycling and material minimization whenever possible.
- Implementing energy efficient practices.
- Setting environmental objectives.
- Creating an awareness of environmental issues through ongoing education and training.
- Promoting sustainability awareness within our supply chain.
- Taking a life cycle approach for product design, manufacturer and end of life.
- Striving for continual improvement to enhance environmental performance.

Our company's commitment extends to operating in accordance with the International standard's ISO 14001: 2015 (EMS).

PAT LETO



Chief Executive Officer 01 April 2019

QUALITY COMMITMENT

Watts Commercial Furniture (WCF) manufactures and supplies a wide range of high quality commercial furniture to Government Departments and Corporate Organisations. WCF is a one stop shop where we design, manufacture and install all of our systems and products.

All members of the organisation are actively involved in the process of continuous improvement, which is monitored against measureable objectives. We do this by ensuring the implementation and ongoing improvement of an Integrated Management System of processes and procedures to reduce risk, exploit opportunities, in the company's commitment to meeting its customer needs and expectations.

Our quality objectives include striving for continual improvement in our systems, products and services through on-going staff training and development; seeking and responding to customer feedback; and through providing a world's best practice safe working environment.

We also constantly seek advancement by ensuring the implementation and ongoing improvement of a Management System of processes and procedures that serve to reduce risk and exploit opportunities. Through our Quality Management System conforming to ISO 9001:2015, we constantly seek to improve the quality of our products and services, in line with evolving management considerations and requirements.

We also seek to preserve our well-earned reputation for providing high levels of service to our customers, coupled with optimum quality products, at competitive prices and market leading minimal lead times. WCF also provides our customers with value added support and backup that they can depend on.

PAT LETO



Chief Executive Officer 01 April 2019



Watts Commercial Furniture 350a Edgar St Bankstown NSW 2200

p: 02 9771 3966 f: 02 9771 6824

sales.watts@wcf.com.au accounts.watts@wcf.com.au

www.wcf.com.au

Watts Commercial Furniture reserves the right to change any or all details without prior notice. Every effort has been made to ensure the information is accurate at the time of printing.

June 2022